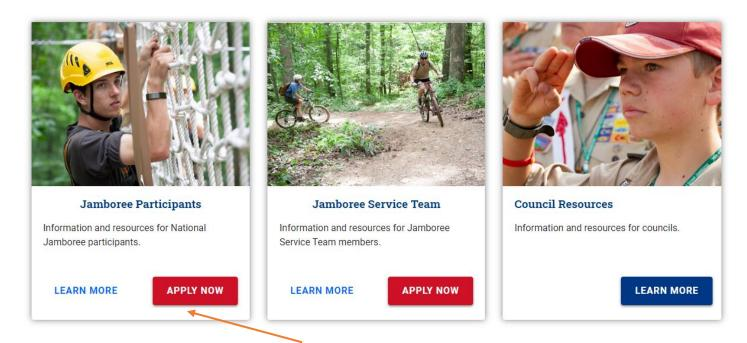
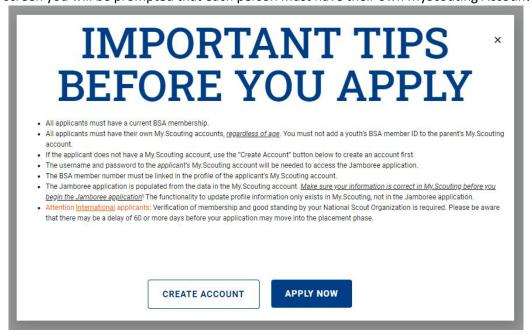
Registering for National Jamboree 2021 on the National Website

- Go to this website JAMBOREE.SCOUTING.ORG
- 2. Scroll down and look for the area for Jamboree Participants, Service Team, Council Resource



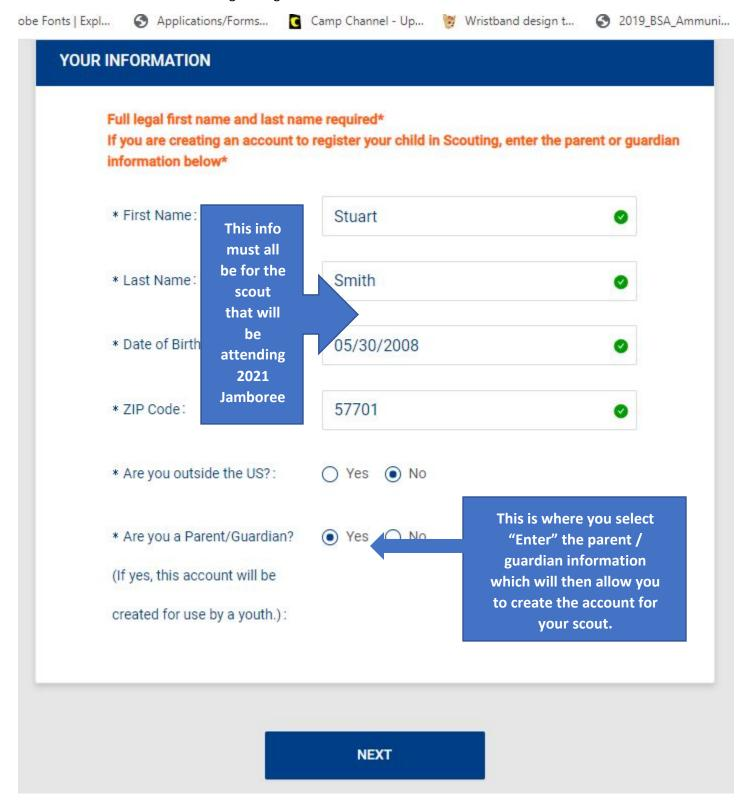
On the Jamboree Participants section click "Apply Now"

3. On the next screen you will be prompted that each person must have their own MyScouting Account



If your Scout does not already have an account, then you must create an account. If your Scout already has an account you can just click apply now. If you click apply now you must know the individuals My.Scouting username & Password. Parents can not log in with their username and password to register a Scout since registrations are attached to your own personal My.Scouting account.

4. If you need to create an account this next screen can be confusing. Make sure that the information entered is for the Scout that will be registering for the National Jamboree.



5. Click next and then once you successfully create the My.Scouting account for your Scout go back to the website JAMBOREE.SCOUTING.ORG and click to register as a participant. Then sign in with the Scout's account to create a 2021 National Jamboree registration. Make sure to select Black Hills Area Council 695 as your council.