



















### Dear Leader,

Welcome to Ingersoll Scout Reservation! I hope you are as excited as we are for the 2025 camping season. This summer will be an exciting year as we gear up to provide new and exciting opportunities for our Scouts.

We have a new program schedule that is designed to reduce the amount of downtime spent in program areas and increase the amount of program offerings.

Please take some time to review this guidebook carefully and share with other leaders in your troop to prepare them for your week at camp. If there is anything we can do to help you have a successful week please do not hesitate to contact us.

As summer camp approaches, we'll continue posting more news and reminders on our website <a href="https://wdboyce.org/ingersoll/">https://wdboyce.org/ingersoll/</a> and Facebook/Instagram @IngersollBSA.

Thank you for choosing Ingersoll Scout Reservation and we look forward to meeting you at camp!

**Scott Fishel** 

**Collin Martis** 

ISR Camp Director

Council Camp Executive

scott.fishel@wdboyce.org

collin.martis@scouting.org



### **Table of Contents**

| Registration & Preparing for Camp          |     | Lost & Found   | 15    |
|--|-----|--|-------|
| Summer Camp Fees                           | 4   | Check-Out  | 15    |
| Financial Assistance                       | 4   |  |       |
| Refund Policy                              | 5   | Program  |       |
| Unit Reservation                           | 5   | Merit Badges   | 16    |
| Campsites                                  | 6   | Merit Badge Descriptions   | 17-20 |
| Shared Leadership Policy                   | 6   | Brownsea Island/First Year Camper Program  | 21-22 |
| Key Dates                                  | 7   | Merit Badge Prerequisites  | 23-24 |
| Pre Camp Touch Base                        | 7   | Merit Badge Reports/Completions  | 25    |
| Subscribe to Text Message Alerts (In Camp) | 7   | Troop Time Offerings   | 26    |
| What to Bring to Camp                      | 7   | Merit Badge Schedule   | 27    |
| Check-in & Required Paperwork              |     | Daily Camp Schedule  | 28    |
| Arriving at Camp                           | 8   | Evening Camp Schedule  | 29    |
| Transportation & Parking                   | 8   | Adult Leader Opportunities   | 30    |
| Check-In                                   | 8   | Outpost Programs   | 31    |
| Aquatics Orientation                       | 8   | Camp-wide Programs   | 32    |
| BSA Health Form                            | 9   | Order of the Arrow   | 33    |
| While at Camp                              |     | OA Summer Camp Participation Award   | 34    |
| Commissioner Service                       | .10 | Camp Staff   | 35    |
| Unit Leader & SPL Meetings                 | .10 | Counselor-in-Training Program (CIT)  | 35    |
| Day Visitors                               | .10 | Wilderness Counselors  | 35    |
| Wireless Internet                          | .10 | Camp Map   | 36    |
| Cell Phone Service                         | .10 | Final Checklist  | 37    |
| Family Night                               | 11  | Forms  |       |
| Trading Post                               | 11  | Scout Release from Camp Request  | 38    |
| Flag Ceremonies                            | 11  | Swim Classification Procedures   | 39    |
| Key Dates                                  | .12 | Swim Classification Record   | 40    |
| Text Message Alerts                        | .12 | Cache Lake Invitation  | 41    |
| Policy and Procedures                      |     | 2  |       |
| Postal Mail                                | .13 | A STATE OF THE STA |       |
| Unit Leadership in Camp                    | .13 |  |       |
| Special Dietary Needs                      | 14  |  |       |
| Health and Safety                          | .14 | SANTA NATION   | 0     |
| In Case of Accident or Emergency           | .15 |  |       |
| Heat Alert                                 | .15 | INGERSOIL 201  |       |



### **Summer Camp Fee Schedule**

All fees must be paid in full by May 15, 2025. Fees can be paid in person at the Peoria or Bloomington Scout Service Centers, mailing a check, or online. Early Bird Fees are due by April 15, 2025. Fees paid after April 15th will be charged the regular price. All registrations received after May 15, 2025 will incur an additional late fee.

**Youth Fees** 

Early Bird Youth Fee: \$380

Regular Youth Fee: \$410

Late Youth Fee: \$425

**Adult Fees** 

Regular: \$185

Late: \$210

Visitor Fees: \$40.00 per day

**Individual Meal Tickets:** \$12.00 per meal (Please pay for meals when you check-in at the Camp Office)

Family Night Meal Ticket: \$15.00 for Wednesday Family Night Dinner.



### **Financial Assistance**

Registered youth members who cannot pay the total cost of attending Summer Camp may apply for partial financial assistance. The fund assists deserving Scouts to attend local council events with a percentage of the cost based on need, it is not intended to provide the total fee.

To apply for financial assistance please go to <a href="https://wdboyce.org/assist/">https://wdboyce.org/assist/</a> and fill out the Financial Assistance Application. The information requested is confidential and necessary to help determine the percentage of need for each applicant. Applicants must be currently registered members of the W. D. Boyce Council, Scouting America.

For full consideration, the Financial Assistance Applications must be received by April 1, 2025.



### **Refund Policy**

The W. D. Boyce Council Refund Policy is intended to cover emergencies beyond your control while protecting the council's pre-paid program expenses based on registration numbers.

The transfer of fees, without penalty, to another Scout or Scouter attending the same program may be requested.

All refund requests will be reviewed by the Volunteer Program Committee after the summer camp season. All such requests are subject to a 15% service charge. All program fees collected on-site are non-refundable.

### **Unit Reservation**

Starting in 2024, the \$250 deposit will count towards the cost of 2 leaders in the amount of \$125 each. From now on there will be no carryover or returned deposit after summer camp. To reserve a campsite, go to <a href="https://scoutingevent.com/138-2025ISRSummerCamp">https://scoutingevent.com/138-2025ISRSummerCamp</a> and make a \$250 deposit. Troops that make a deposit but do not attend camp forfeit their \$250 deposit. All summer camp correspondence and registration materials should be sent to the Peoria Scout Service Center (614 NE Madison Ave, Peoria, IL, 61603).

If your unit cannot fill the campsite you select, you will share a campsite with another unit if necessary to accommodate all units attending that week of camp.



### **Campsites**

At Ingersoll we offer a variety of campsite options to suit your Troops needs. All campsites include a latrine, bulletin board, flag pole, dining fly or pavilion, picnic tables, fire ring, and are located in close proximity to one of the three shower houses all with individual shower stalls and hot water. For campsites without cabins or platform tents, Troops are requested to bring their own tents.



**Shared Leadership Policy** Male and female troops may not share the same campsite. Linked troops may request to share adjoining campsites, but each troop must provide their own separate leadership. Troops that are participating in the national pilot program for co-ed troops may only share a site with other troops that are participating in the pilot program.

### **North Ridge**

Located on hilly terrain, North Ridge campsites overlook Lake Roberts and are close to Shooting Sports and Eco-Con program areas. All North Ridge Campsites include platform tents, with (2) Folding cots in each.

Powderhorn - 28 (includes 14 platform tents)

Arrowhead - 30 (includes 15 platform tents & large pavilion)

Gunflint - 20 (includes 10 platform tents)

Diamond Hitch - 32 (includes 16 platform tents)

### South Ridge

Situated in the center of camp, South Ridge campsites are located near Scoutcraft, STEM, Fish Shack, and the Lakefront program areas.

Conestoga -34 Musket - 24 (includes large pavilion)

Tomahawk - 40 Doublebit - 18 (includes 9 platform tents)

Buckskin - 24 (Includes 6 four-person cabins)

### **West Ridge**

The closest to the Dining Hall and Scoutcraft program areas, West Ridge campsites offer large open areas for tent camping.

Kickapoo - 32 Sauk - 36 (includes large pavilion)
Tonkawa - 20 Kaskaskia - 38 (includes large pavilion)

Winnebago - 40 (includes large pavilion) Illini - 32 (includes large pavilion)







### What to Bring to Camp

Every Troop should take a few minutes to determine if they have everything necessary for a quality week at summer camp. The following is a suggested list of items to take to camp. Consult the Scoutmaster's Handbook for a more detailed list.

The Scout uniform builds individual and unit pride. The Scoutmaster's attitude towards wearing the Scout uniform will be reflected in the dress of his or her Troop. Scouts are encourage to wear their Field Uniform to and from camp with pride, as well as at evening flag ceremonies and campfires.

| Personal Packing List   |  |   |
|---|--|---|
| Bedding or sleeping bag  BSA Uniform  T-shirt or casual shirts  Jeans/Long pants  Sweater or sweatshirt  Heavy shoes or boots  Sneakers or moccasins  Raincoat or poncho  Pajamas | Insect RepellentSunscreenUnderwearSocksTowels2 Swimming suits (one for lake, one for pool)Wrist watchFlashlight Scout Handbook | <ul> <li>Merit Badge Books</li> <li>Personal hygiene gear</li> <li>Medical form (Parts A, B, &amp; C) With Copy of Insurance Card</li> <li>Paper, pencil, and pens</li> <li>Old Shoes (which can get wet)</li> <li>Canteen or water bottle</li> </ul> |
| Optional Equipment Work GlovesCompassCameraSewing Kit   | Hat<br>Sunglasses<br>Musical Instrument<br>Stamps and Envelopes  | Religious books<br>Pack or duffel<br>Foot powder  |
| Troop Equipment Troop Flags and PoleLanternsFirst Aid KitLocked Medication Dispenser & Log Book Axe yard equipment  | Lashing RopeAlarm ClockTrash BagsProgram Reference Materials Games   | Merit Badge PamphletsProps for campfireWater Containers (3 to 5 Gallon)   |



### **Check-In and Required Paperwork**

### **Arriving at Camp**

Please plan to arrive at Ingersoll between 1pm and 3 pm. Troops that are going to arrive after 3pm should notify the Camp Administration. No Staff will be available to handle early arrivals. Please do not arrive before 1pm.



### **Transportation & Parking**

Each unit is responsible for the safe transportation of its members to and from camp, and to make sure that all vehicles meet BSA insurance requirements. Transporting Scouts or Adults in the bed of a pickup truck or trailer (whether it is covered or uncovered) is against the policy of Scouting America.

Parking at camp is only in the main parking lot near check-in.

Vehicles are not to be parked in the campsite during your stay. Trailers can be dropped off in your campsite during the check-in process and picked up at the end of the week.

To maximize safety and keep traffic in camp to a minimum, only camp vehicles will be allowed to operate within camp during the week.

### Check-In

Upon arrival at Ingersoll, you will be greeted by an ISR Staff member at the front gate who will welcome you to camp and show you the way to the parking lot. At the parking lot you will meet your Site Guide, who will guide your Troop through the Check-In process. The Unit Leader must check-in, where they will finalize paper work including payment, Health Forms, update last minute program changes, and schedule time for Aquatic's orientation.

The rest of the troop will take their gear to the campsite. Gear in a trailer can either be pulled by your own truck with an ISR Staff member riding along to make sure the roads are clear, or the ISR Ranger can pull your trailer to your campsite with a camp truck. If you don't have a trailer, the ISR Ranger may be able to use the camp truck to transport gear from the parking lot to your campsite.

Once you are checked-in and your gear is on the campsite, the site guide will help the troop setup and take you on a camp tour. Units will go through aquatics orientation, dining hall orientation, a shooting sports safety briefing, and storm shelter procedures.

### **Aquatics Orientation**

Even if the Scouts have completed their swim checks prior to camp they must visit the Aquatics Staff for the Aquatics Safety Orientation and get buddy tags made at the Pool. This is also the time that Scouts can complete their Swim Check if needed. Remember that a shirt and shoes with a covered heel and toe must be worn at all times in camp.



### **Health Forms**

All participants, both youth and adults, staying in camp for longer than 72 hours must have completed the <u>Annual Health and Medical Record parts A, B, & C</u> with a copy of Insurance cards (Front and Back), and be registered members of Scouting America. Adults must have current Youth Protection Training.

The Health Officer will collect them at check-in, any missing parts of the Health Form must be fixed within 72 hours for the participant to remain in camp. The forms will be returned to the unit with the units Check-out Packet.

Those staying in camp less then 72 hours only need Parts A & B.



### Here are a few commonly missed parts of the Health Form:

Part B first page, asks for copies of Insurance Card (Front and Back) attached with the Health Form



Please attach a photocopy of both sides of the insurance card. If you do not have medical insurance, enter "none" above.

The second page of Part B, asks if Non-prescriptions medications administration is authorized and this requires a Parent or Guardian Signature.



Part C must be filled completed by a certified and licensed physician (MD,DO), nurse practitioner, or physician assistant on this form.

### Part C: Pre-Participation Physical

This part must be completed by certified and licensed physicians (MD, DO), nurse practitioners, or physician assistants.



### While at Camp

### **Commissioner Service**

After your Site Guide finishes helping you check-in, a Commissioner will be your main resource for campsite needs. The Commissioner will stop by your campsite each day to see how things are going and make sure you have all the supplies you need. If there is something broken or missing in your site, please report it to your commissioner and they will see that it is taken care of.

### **Unit Leader & SPL Meetings**

A Leaders' Meeting will be held in the Wilderness Training Center (WTC) after lunch\*. Unit Leaders will get the opportunity to ask questions and get updates on special events going on in camp.

A Senior Patrol Leader meeting will also be held each weekday after Breakfast\* at the Dining Hall.

\*See Daily Schedule for times, location subject to change



### **Day Visitors**

Day visitors should park in the parking lot and check-in at the Camp Office. Please note that the camp wide speed limit is 15 MPH.

If a day visitor wants to eat in the Dining Hall, a meal ticket must be purchased from the Camp Office, for \$12.00 per meal.

Day visitors must check-in upon arrival and check-out during departure at the Camp Office. There are no facilities at Ingersoll Scout Reservation to allow day visitors to stay overnight.

### Wireless Internet

Ingersoll has high-speed internet available at various areas throughout camp. We ask that all internet users be courteous of others and help conserve bandwidth, especially when streaming video content.

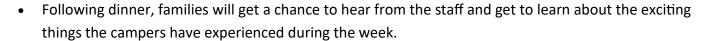
### **Cell Phone Service**

There is limited cell phone service at camp. With that said, Verizon and AT&T are the cellphone providers with the most reliable service available throughout camp.

### **Family Night**

We are excited to invite all parents and family members of participating Scouts to come out to camp on Wednesday evening. This is the perfect opportunity to spend time visiting with Scouts in your Troop and enjoy an evening at Ingersoll.

- Families are welcome to arrive after 5:00pm to join us for dinner at the Dining Hall\*
- Families visiting camp can purchase meal tickets online for \$15 per meal.



As the highlight of the evening, the Order of the Arrow (OA) Call out ceremony will take place. Families are invited to join their units and participate in the OA Callout following dinner.\*



### **Trading Post**



Ingersoll operates a Trading Post that stocks many items such as camp souvenirs, craft kits, pocket knives, toiletries, ice cream, and other snacks. We recommend that Scouts bring \$30 - \$50 to spend in the Trading Post. This would generally pay for program supplies, Ingersoll souvenirs, and some snacks throughout the week. The Trading Post accepts cash, check, and credit cards.

### Flag Ceremonies

The camp will assemble for Flag Ceremonies in the morning and evening. Scouts and Leaders are expected to attend evening flag ceremonies in full Scouting Field Uniform. (Activity Uniform is recommended for morning flag assembly). Units will have the opportunity to show off cheers and run-ons during Roll Call at most flag ceremonies. Scouts are encouraged to be creative, but longer skits and songs are better suited for meals or Closing Campfire.





### **Key Dates**

- ✓ Financial Aid Forms Due April 1, 2025
- ✓ Online Merit Badge Selection April 1, 2025 (\$100 Deposit per youth required)
- ✓ Family Night RSVP Available —April 1, 2025
- ✓ Early Bird Deadline April 15, 2025
- ✓ All Fees are Due May 15, 2025

### **Scouts BSA Summer Camp Weeks**

Week 1: June 8—14

Week 2: June 15 - 21

Week 3: June 22 - 28



### **Subscribe to Text Message Alerts (In-Camp)**

Ingersoll uses the **Remind** app to allow the camp administration to quickly send alerts to adult leaders during their stay at camp. This free service (carrier rates may apply) will be used to communicate important reminders, inform of any schedule adjustments, and to provide direction in case of inclement weather or emergency.

The free app can be downloaded in the iOS App Store or Android Google Play Store—visit <a href="https://remind.com/apps">https://remind.com/apps</a> for the links.



A special join code specific to your week of camp will be provided to the primary unit leader shortly before your arrival at camp, which we encourage to be distributed to all adult leaders. You will not be able to use the app until you have received the join code.







### **Postal Mail**

Scouts may receive mail while at camp. Send mail to the following address:

Ingersoll Scout Reservation Unit(#), (Scout's Name) 33 Knox Rd. 650 E London Mills, IL 61544

Please be sure to include the Unit Number on all mail, as this will make it much easier to route the mail to the participant.

All mail can be picked up by Adult Leaders in the Camp Office.

To ensure Scouts receive mail or packages at camp, it is a good idea to send them before your week of camp begins.

### **Unit Leadership in Camp**

Each unit is required to have at least 2 registered adult leaders in camp at all times during the entire week. Small troops that share leadership with another troop must have chartered org rep approval of shared leadership. As per Scouting America policy, all adults staying overnight must be registered members of Scouting America and have completed Youth Protection Training. Two registered adult leaders 21 or older must be with the unit at camp. There must be one registered female adult 21 years of age or older for every girl troop.



Under the troop system of camping, the unit leader is in charge of the troop at all times. Organization and discipline are the responsibilities of the unit leader. The camp staff will work with the unit leadership as advisors. Discipline of Scouts is to be reported to the Camp Director. Should a call need to be made to parents to pick up a Scout, the Unit Leader must first consult with the Camp Director.

Ingersoll fully enforces the youth protection policies set by the Scouting America. Violations of these policies will not be tolerated. Offenders may be asked to leave the property and the appropriate authorities will be notified.



### **Special Dietary Needs**

At Ingersoll, our first priority is the safety and well being of our campers. We have systems in place to ensure that all Scouts and Leaders who have special dietary needs or food allergies are accommodated at Camp.

We can store supplemental food in our Dining Hall kitchen, prepare a modified menu, or work with Scouts, parents, or leaders to provide meal alternatives.

When registering Scouts and Participants, Black
Pug will ask if each Scout or Adult has any Special
Dietary Needs—this is where you will write in any



needs that will allow for our Food Service Team to prepare for your week at camp.

### **Health and Safety**

We want every Scout to have a fun and exciting stay at Ingersoll, but safety is our top priority at Ingersoll. Please take note of and share these policies and procedures with your adult leaders and scouts to ensure a fun and safe experience.

A few helpful tips for a safe camping experience:

- BSA Policy always prohibits transporting passengers in the back of trucks or trailers.
- Wear closed-toed shoes at all times (except in the pool area).
- Carry a water bottle with you at all times.
- Always use the buddy system: 2 or more Scouts go everywhere together.
- Fires should always be attended to and completely extinguished. Do not create new fire rings.
- Follow Totin' Chip safety rules when using knives and axes. Fixed blade knives are not permitted in camp.
- Use insect repellents containing DEET, diluted vanilla, or Permethrin.
- Always wear sunscreen and sun hats for protection from the sun.
- Carry flashlights if you expect to be walking after dusk.
- Shake out clothing and shoes before wearing them.
- Keep food out of tents at all times.
- Be able to identify poisonous plants such as poison ivy, oak, and sumac.
- Be able to identify snakes. Though uncommon to Ingersoll, venomous snakes such as copperhead, cottonmouth, timber rattler, and massasauga are native to Illinois.
- Wildlife should be admired from a distance. Wild animals can be dangerous when agitated.
- Check for ticks and tick bites daily.



### In Case of Accident or Emergency: Health Officer, 309-673-6136 x117

Ingersoll has a Health Lodge that is accessible 24 hours a day and managed by staff members trained in handling accidents and illnesses. There are also local hospitals and clinics nearby in the event of an injury. If this kind of treatment is required, the Scout's parents will be notified by telephone, and their wishes concerning treatment will be respected. If such trip is required, we ask that a Scout's leader drives the Scout to the hospital (along with another adult for youth protection). This way the Health Officer will still be in camp to treat any other potential injuries. If necessary, the Camp Office will call emergency services.

Camp emergency procedures will be covered at the opening leader's meeting and during the Camp Tour on Check-in Day.

### **Heat Alert**

Hiking, Camp Wilderness Outposts, Climbing, Mountain Biking/Boarding, along with any other activities deemed strenuous may be limited or canceled on days when temperatures reach or exceed the high 90's coupled with high humidity. During these times Scouts, Leaders, Staff, and Visitors are reminded to drink plenty of water, which is available at campsites, program areas, and activity areas. Anyone feeling the effects of too much heat should go immediately to the Health Lodge for a check-up.

### **Lost & Found**

Clothing and equipment should be clearly marked with your last name and troop number. The W. D. Boyce Council is not responsible for security or loss of personal items. During camp, Lost and Found items are kept at the Camp Office for people to claim. If anything is missing after your departure from camp contact the W. D. Boyce Council Office at (309) 673-6136. At the end of August, all items in the Lost and Found will be donated to a local charity or thrown away.

### **Check-Out**

On Saturday morning, your Site Guide will arrive at your campsite to deliver breakfast and assist with the check-out process. Once a Commissioner has inspected and cleared your campsite, arrangements will be made with our Ranger staff for transporting your trailer/gear back to the parking lot. A leader will also need to stop by the office once the campsite is cleared for final checkout, where you will receive your check-out packet containing advancement records, camp patches, and medical forms. This is also a great time to make one last stop at the Lost & Found to ensure nothing got left behind.



### **Program**

### **Merit Badges**

The following pages have descriptions of all the Merit Badges offered at ISR Summer Camp. They are broken out by program area and have the recommended numbers of years a participant should have been to camp to participate in the badge. **Note: some merit badges may require special materials provided at and additional cost, which will be added to the registration total automatically during merit badge sign-up.** 

1 - First year at camp or more

**2** - Second year at camp or more

**3** - Third year at camp or more

### **ISR Merit Badge Descriptions**

**Archaeology (1)** - Archaeologist are detectives who study how people lived in the past. They figure out what happened, when, how, and why. Using the clues that people left behind, they try to understand how and why human culture has changed through time.

Archery (2) – A classic summer camp activity, Scouts learn to shoot on compound bows. With a steady hand and a calm eye, a Scout may be able to even split an arrow! Scouts will also learn how to make a bowstring and fletch an arrow. Requires additional program fee: \$10.

Astronomy (3)\* – Scouts will study how space affects our planet and bear witness to the wonders of the night sky: the nebulae, or giant clouds of gas and dust where new stars are born; old stars dying and exploding; meteor showers and shooting stars; the moon, planets, and dazzling array of stars. An evening astronomy hike will also take place

**Bird Study (1)** \* - Scouts will learn about the characteristics, behavior, and habitat of birds, as well as the role they play in our ecosystem.

Camping (2)\* – Scouts will be taught the basic skills of both campsite and backcountry camping. They will be taught the importance of Leave-No-Trace. Scouts are welcome to bring some of their own gear, but it is not required.

**Canoeing (2)** \*– This is a classic Scouting activity. Scouts will learn the strokes, swamp their boat, and paddle the lake!

**Chemistry (1)** \*– Chemistry explores how substances react with each other, how they change, how certain forces connect molecules, and how molecules are made. Stretch your imagination to envision molecules that cannot be seen, but proven to exist.

<sup>\*</sup> includes prerequisites to be completed before arriving at camp



**Climbing (3)** – Scouts will learn the skills of climbing, rappelling, and belaying. They will have many opportunities to practice these throughout the week on our 50 foot climbing tower! Suggested age 13+.

**Electronics (2)** — Scouts will learn about capacitors, transistors, and resistors while grasping the basic principles of digital techniques and demonstrating how to build a control device circuit. Understand the behaviors of electrons and learn safety precautions when using, building, altering, or repairing electronic devices with the Electronics Merit Badge.

Emergency Preparedness (2)\* – Scouts will learn how to recognize, prevent, prepare for, and respond to a wide variety of emergency situations. They will need to bring pen and paper with them to class. The First Aid Merit Badge is a pre-requisite. (Pre-req: 1, 2c, 6c, 8b)

**Environmental Science (3)** – This badge is required for Eagle. It requires daily hikes, field notes, and experiments. This badge is recommended for older scouts (age 13+) as it requires a great deal of writing. Scouts will need to bring a notebook and pen.

**Exploration (1)** \*– Discover the history and importance of various kinds of exploration by earning the Exploration Merit Badge. Scouts will study real-life explorers who made their mark either in the wild or in a scientific lab, then plan, prepare and go on an expedition that could be nearby or far away.

First Aid (1)\* – Scouts will learn what to do first when a medical emergency strikes. They should come with pen and paper so they can take notes about skills such as splints, bandages, and CPR. The skills they learn here might save someone's life.

**Fish and Wildlife Management (1)**- Scouts will learn to understand life cycles, habitat requirements, predator/prey relationships, natural succession, competition, and a host of other management principles.

**Fishing (1)\*** – "Every Scout ought to be able to fish in order to get food for himself. A Tenderfoot who starved on the bank of a river full of fish would look very silly, yet it might happen to one who had never learned to catch a fish." - Robert Baden-Powell in *Scouting for Boys*. State and local regulations apply.

**Fly-Fishing(2)\*** – Fly-fishing is a specialized form of fishing that combines skill and artistry. The beauty of the water, the solitude, and the skills that the sport requires have made fly-fishing very important in the lives of many notable people. State and local regulations apply.

Think you're worthy of the complete angler award? Complete Fishing, Fly-Fishing, and Fish and Wildlife

Management Merit Badges and participate in a conservation project at Lake Roberts and you'll complete the requirements for the award.

<sup>\*</sup> includes prerequisites to be completed before arriving at camp



**Inventing (1)** — Inventors understand the importance of inventing to society because they creatively think of ways to improve the lives of others. Explore the world of inventing through this new merit badge, and find technological solutions to real-world problems.

**Kayaking (1)** \*– This merit badge will introduce you to recreational kayaking and help prepare you for advance paddle sports such as touring/sea and whitewater kayaking. This is a great way to prepare for more adventurous paddling trips!

**Leatherwork (1)** – Scouts will learn to make useful leather items using the same types of raw materials that our ancestors used. This is another excellent merit badge for young scouts. **Requires additional program fee: \$15** 

**Lifesaving (2)\*** – This badge is required for Eagle (with alternatives). It is a challenging merit badge that requires physical strength and stamina. Bring long pants, long-sleeved button-down shirt, and shoes that can get wet. Second Class requirements 5a-5d and First Class requirements 6a-b, 6e should be completed prior to camp. Recommended age 13+.

Mammal Study (1) — A mammal may weigh as little as 1/12 ounce, as do some shrews, or as much as 150 tons, like the blue whale. It may spring, waddle, swim, or even fly. But if it has milk for its young, has hair of some kind, is relatively intelligent, and has warm blood, then it is a mammal.

**Metalwork (3)** \*– Scouts will begin their work on this merit badge by learning about the properties of metal, how to use simple metalworking tools, and basic metalworking techniques. Then they will practice using these tools and techniques before concentrating on the more intricate skills of one of four metalworking options. Meet at Horseshoe Bend. **Requires additional program fee \$10.** 

**Model Design and Building (2)** — Model making, the art of creating copies of objects that are either smaller or larger than the objects they represent, is not only an enjoyable and educational hobby for scouts: it is widely used in the professional world for such things as creating special effects for movies, developing plans for buildings, and designing automobiles and airplanes.

Moviemaking (2)\* - Scouts will learn how to tell stories visually through the art and science of motion picture photography. Scouts are asked to bring a smartphone with a working camera to this merit badge that can be used for recording and editing short videos.

**Nature (2)\*** – There is a very close connection between the soil, plants, and animal life. Understanding this connection and the impact we have is important to preserving the wilderness and our own well-being.

**Orienteering (2)\*** - Scouts will learn to navigate with a map and compass, what the various symbols and markings on a map represent, learn first aid for injuries that can occur during orienteering, and participate in orienteering events.



**Pioneering (2)** – Learn the rustic construction techniques used by the pioneers of old. Scouts will learn a wide variety of knots, lashings, and splices. They will then use these skills to make camp gadgets such as tables or a bridge. They will be amazed by the awesome power of rope! It is recommended that Scouts have completed the 1<sup>st</sup> Class Rank for this Badge.

**Plant Science (1)** — Plant scientists use their curiosity and knowledge to develop questions about the world of plants. Then they try to answer those questions with further observations and experiments in the laboratory and in the field. To earn this merit badge, Scouts will explore three of the most important plant science specialties: agronomy, horticulture, and field botany.

**Reptile & Amphibian Study (1)** — Kids always have been interested in snakes, turtles, lizards, and alligators, as well as frogs and salamanders. Developing knowledge about these captivating creatures leads to an appreciation for all native wildlife; understanding the life cycle of a reptile or amphibian and keeping one as a pet can be a good introduction to natural history; and knowing about venomous species can help Scouts to be prepared to help in case of an emergency.

Rifle Shooting (2)\* – Accurate rifle shooting requires discipline and control. Scouts will learn firearm safety, the mechanics of a rifle, and how to accurately fire a .22 caliber rifle. There is an accuracy requirement that may require Scouts to come to open rifle if they need more practice. Requires additional program fee \$5.

**Robotics (2)** — Earning the Robotics merit badge requires a Scout to understand how robots move, sense the environment, and understand what to do.

**Search and Rescue (2)\*** — Assisting the lost and confused is the aim of the Search and Rescue merit badge. This badge shows Scouts how to find search subjects, bring them to safety and avoid becoming lost themselves.

**Shotgun Shooting (3)\*** — This program will teach Scouts the basic of handling and shooting a shotgun as well as safety precautions for firearms. They will have the chance to shoot trap and practice to sharpen their skills. **Requires additional program fee: \$12.** 

Signs, Signals, & Codes (2) — American Sign Language (ASL) is the third most used language in the United States. The Signs, Signals, and Codes merit badge will cover Morse code, ASL, Braille, signaling, trail markings, and other nonverbal communications. Did you know that some of these have even saved people's lives?

Small Boat Sailing (3)\* — Have your Scouts climb aboard and set sail in this merit badge! Scouts will learn the necessary skills to command sailing vessels, including knots and rigging. This badge is not for land lubbers! It's big fun in small boats! Recommended for Scouts age 13+



**Space Exploration (1)** — Ready for lift off? Scouts should prepare themselves for an epic journey through the cosmos. Scouts will design, construct, launch, and recover a model rocket! **Requires additional program fee: \$12.** 

**Swimming (1)\*** — This life skill is the gateway to many hobbies and experiences. This is a good entry-level aquatics badge and is required for Eagle (with alternatives). It is strongly suggested that Scouts take this before other Aquatic merit badges. Scouts must pass the BSA swimmer test in order to take this badge.

**Welding (3)** – More goes into welding than just sticking two pieces of metal together! In this 3-hour session Scouts will learn all about the different types of welding machines and will learn several different types of welds. Suggested age 13+. Meet at Horseshoe Bend. **Requires additional program fee \$15.** 

Wilderness Survival (2)\* – What would you do if you were lost and stranded in the woods or desert? Learn the skills of self-reliance and how to build shelters and start fires from nothing. This merit badge requires an overnight camping trip while at camp, schedule for Tuesday night weather permitting. Requirement 5 requires putting together a personal survival kit. This should be done before coming to camp. Suggested age 13+

Woodcarving (2)\* – As with any art, wood carving involves learning the basics of design, along with material selection and tools and techniques, as well as wood-carving safety. The requirements of the Wood Carving merit badge introduce Scouts to an enjoyable hobby and that can become a lifetime activity.

Requires additional program fee: \$10

**Woodwork (2)\*** – A skilled craftsman can use wood to fashion just about anything. As a woodworker or carpenter, you will find no end of useful, valuable, and fun items you can make yourself, from wood.

Requires additional program fee: \$20

<sup>\*</sup> includes prerequisites to be completed before arriving at camp



### **Brownsea Island: First-Year Camper Program**

Give your first-year campers the experience of a lifetime with ISR's Brownsea Island Program! Scouts will work in patrols with other first-year campers to learn valuable scout skills like orienteering, tying knots and lashings, first-aid skills, and more. The program is focused on welcoming our first-year campers to ISR with awesome experiences all over camp, working with other scouts and camp staff to knock out requirements for Tenderfoot, Second-class, and First-class ranks— and they'll complete Nature and First-aid\* Merit Badges!

Scouts will have a BLAST making new friends and learning new skills, while completing advancement and Merit Badges along the way—what's not to love?

See page 22 for a detailed program overview.



<sup>\*</sup> includes prerequisites to be completed before arriving at camp

## **Brownsea** Island

First Year Camper Program Overview

Monday

Scouts will start the week off right by getting to know their fellow patrol-members, choosing a Patrol name & call, and creating their patrol flag to mark their group as they march all over camp throughout the week! Other day 1 topics include the importance of Leave no Trace, Flag Ceremonies, & hiking safety.



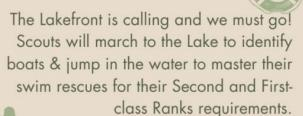
It's Tools & Tying Tuesday! Time for scouts to learn all sorts of knots and lashings, and even teach some knots to their Patrol using the EDGE method! Scouts will also practice proper care of their tools & work with the Soil & Water Conservation MB scouts on a conversation service project.

### Wednesday

Scouts will advance their orienteering skills using GPS, Maps, & Compasses to go on a 1-mile nature hike! Along the way, they'll gather and identify lots of plants & animals, and talk about all things Nature-

from the food chain to the weather & sustainability!

### Thursday



\*Scouts must pass their BSA Swimmer Test to complete First-class aquatic rank requirements



Welcome to First-aid Friday! Scouts will have fun practicing their first-aid skills at various first-aid stations- from bumps & bruises to poison control & animal bites, they'll learn it all. Scouts will not only complete requirements for Tenderfoot, First Class, & Second Class... They'll also complete First-aid Merit Badge\*!

## Completed Merit Badges

First Aid\*

EAGLE REQUIRED!

Nature
 \*PRE-REQ- First-Aid MB Req.
 2b. - 1 and 15a, b, c, or d.

**Completed Rank Requirements:** 

T1c, T3a-d, T4a-d, T5a-d, T7a-b, T8 S1b, S2f &g, S3a, c, & d, S4, S5a-d, S6a-e, S8a & 8b F1b, F3a-d, F4a-b, F5a-d, F6a-e, F7a-f, F9a & b



### **Pre-Requisites**

Not all merit badges can be completed in just a week at camp. Some of the Merit Badges have pre-requisites that should be completed before arrival at camp. The Scout should bring proof that they completed the requirement before camp, so the merit badge instructor can sign off on the individual requirement. If the Scout does not have proof of completing the requirement, they will leave camp with a partial completion. They can finish the badge with a registered merit badge counselor after camp. The Black Pug Advancement Report provided will list all the requirements that the Scout completed at camp.

Below is a list of Pre-requisites that need to be completed before camp with a brief description of the requirement. Please consult the actual merit badge books for the official wording of the requirements.

| Merit Badge                  | Pre-Req                     | Brief Description   |
|------------------------------|-----------------------------|---|
| Astronomy                    | 5b                          | List most visible planets and write a chart when they will be observable.   |
| Bird Study                   | 12                          | Identify career opportunities, prepare a report and bring with you to camp: https://www.scouting.org/merit-badges/bird-study/   |
| Camping                      | 4b, 5e, 7a-b,<br>8c-d, 9a-b | Help patrol prepare for a campout. Cook one breakfast, one lunch, and one dinner. Camp 20 days/nights. Half of 9b can be completed by rappelling at the climbing tower during Open Climb. |
| Canoeing                     | 2                           | Complete the BSA Swimmers Swim Test.  |
| Chemistry                    | 8a, b, or c                 | Do ONE of the following: 8a, b, or c. Requirements can be found at: https://www.scouting.org/merit-badges/chemistry/  |
| Emergency Preparedness       | 1, 3, 10a, b,<br>or c       | Complete the First Aid Merit Badge. Teach family how to make an emergency kit and create a family emergency plan. Make a personal emergency service pack.                                 |
| Environmental Science        | 11                          | Identify career opportunities, prepare a report and bring with you to camp: https://www.scouting.org/merit-badges/environmental-science/  |
| Exploration                  | 4a, b, or c,<br>5, 9        | Real-life Exploration, Exploration in Lab or Field, Identify career opportunities, prepare a report and bring with you to camp: https://www.scouting.org/merit-badges/exploration/        |
| First Aid                    | 2b, 15a, b, c, or d         | Complete all the First Aid requirements for Tenderfoot, 2nd Class, and 1st Class. Assemble a personal First Aid kit for hiking or backpacking, bring to camp.                             |
| Fish and Wildlife Management | 8                           | Identify career opportunities, prepare a report and bring with you to camp: https://www.scouting.org/merit-badges/fish-wildlife-management/   |
| Fishing                      | 4                           | Possess a copy of the Fishing MB pamphlet and read it. Practice the Improved Clinch, Palomar, Uni to Uni, and Arbor knots.  |
| Fly-Fishing                  | За-е                        | Possess a copy of the Fly Fishing MB Pamphlet and read it. Practice the Arbor, Nail, Loop-to-Loop, Surgeons, and Improved Clinch knots.   |
| Kayaking                     | 2                           | Complete the BSA Swimmers Swim Test.  |



### **Pre-Requisites Continued**

| Merit Badge   | Pre-Req    | Brief Description  |
|---|------------|--|
| Lifesaving  | 2a, 16b    | Must be a Swimmer. Complete Second Class requirements 5a-5c & First Class reqs 6a-b, 6e. Complete CPR training from certified instructor.  |
| Metalwork   | 4a or b,   | Identify career opportunities, prepare a report and bring with you to camp: https://www.scouting.org/merit-badges/metalwork/   |
| Nature  | 7a or b    | Identify career opportunities, prepare a report and bring with you to camp. https://www.scouting.org/merit-badges/nature/  |
| Rifle Shooting  | 3          | Identify career opportunities, prepare a report and bring with you to camp. https://www.scouting.org/merit-badges/rifle-shooting/  |
| Robotics  | 6a or b, 7 | Attend a robotics competition or learn about three youth competitions. Learn about three robotics related career fields.   |
| Search and Rescue   | 6a-c, 10   | Interview a member of a search and rescue team. Find out about career or volunteer opportunities in SAR.   |
| Shotgun Shooting  | 3          | Identify career opportunities, prepare a report and bring with you to camp. https://www.scouting.org/merit-badges/shotgun-shooting/  |
| <ul> <li>Small-Boat Sailing</li> <li>Snorkeling</li> <li>Stand Up Paddleboarding Award</li> <li>Swimming</li> </ul> | 2          | Complete the BSA Swimmers Swim Test.   |
| Wilderness Survival   | 5          | Put together a personal survival kit. Bring your kit to camp.  |
| Wood Carving  | 2          | Earn the Totin' Chip recognition.  |
| Wood Work   | 7          | Talk with a cabinetmaker or finish carpenter. Learn about training, apprenticeships, career opportunities, work conditions, work hours, pay rates, and union organization that woodworking experts have in your area. Prepare a report and bring with you to camp. |



### **Merit Badge Reports, Completions, and Partials**

### **Merit Badge Reports**

Saturday morning by 8am, merit badge completions will be provided in the camp office and will be updated online. Each unit should visit the camp office and confirm reports or make corrections before leaving camp. Units can also access their report through their registration portal. An email will be sent following camp as well. To access merit badge reports:

- Access registration
- Select the Reports tab on registration page
- Select the report needed
  - Unit Advancement Detail
  - Unit Advancement Summary
  - Badges Incomplete

You have the ability to upload advancement to Scoutbook or Troopmaster, see information on the Reports tab for directions. You also have the ability to print out Blue Cards. To see these options, go to See Reports page. Any questions, please reach out to lisa.marz@scouting.org



### **Completions and Partials**

ISR does not offer merit badge completions after camp, nor do we dispute partials or requirements that were entered into the requirement tracking system. **Merit badge records given out at camp are final**. Any discrepancies need to be finished with a separate merit badge counselor.



### **Troop Time**

In the afternoons (Mon—Thu), Troops will have the option to choose a specialty program to participate in as a group at areas around camp (adults too!). These programs are designed to be flexible to the interests of each group, with exclusive activities available only during designated Troop Time. If needed, smaller groups may be paired with another group to provide maximum opportunities for all. Likewise, larger troops may choose to split into patrols to ensure all scouts can experience the programs being offered. SPLs will have the privilege and leadership opportunity to gather their troop's preferences and select their Troop Time options each morning in the SPL meetings hosted by the Program Director.



**Field Day**—Take advantage of our huge activity field with a friendly troop game of volleyball, soccer, flag football, sharks and minnows, kickball, Gaga ball, frisbee golf. Sports galore!

**Mountain Boarding**—Walking down Dining Hall Hill is so slow! If your troop wants to experience going down faster, check out our mountain boards and start cruisin'.

**Mountain Biking**—View camp from the seat of a mountain bike and see a whole new side of Ingersoll on a staff-led tour. Limited to 12 mountain bikers at a time with opportunities for rotation for larger groups.

**Climb Time**—Harness up and go climbing, rappelling, ziplining, and enjoy an assortment of team-building challenges. Limited to 15 participants per day.

**Pioneering Party**— Gather down the hill at Scoutcraft to prove your pioneering prowess by building exciting, eye-catching displays of Scout skill! From trebuchets and towers to gateways and swings- enhance your troops skills to embellish your campsite and have a blast doing it.

**Science & a Snack**— Meet at the STEM Pavilion and put your science skills to the test doing fun experiments and projects. Bring a white shirt from home or purchase one in the trading post and make it uniquely yours with multiple color and pattern options. Round out the afternoon by using science to make your own snacks!

**Target Practice**—Enjoy some target practice and take your pick between Archery, Shotgun, or Rifle. Limited to 15 participants per day.

**Beach Day**—Head down to Lake Roberts and grab a boat, enjoy a friendly game of canoe battleship or kayak water polo, or have fun getting the waterslide all to yourselves!

**Fresh Catch**— Does your troop love to fish? Come on down to Greg's Fish Shack and enjoy a nice afternoon by the lake as a group and see who can catch the most!

Orienteering— Meet at Scoutcraft to test your skills at orienteering with a compass or GPS.



# INGERSOLL SCOUT RESERVATION 2025 MERIT BADGE SCHEDULE

| 3:30   |  |          |                            |                           |                  |                |   | 31          | VIT (              | 100                | ЯТ                               |                    |                        |   |                     |                         |                   |                             |   |
|--|--|----------|----------------------------|---------------------------|------------------|----------------|---|-------------|--------------------|--------------------|----------------------------------|--------------------|------------------------|---|---------------------|-------------------------|-------------------|-----------------------------|---|
| 3:00 3:15  |  |          |                            |                           |                  |                |   |             |                    |                    | st Year)                         | 100                |                        |   |                     |                         |                   | 3end)                       |   |
|  |  | ing      |                            |                           | hooting          | ooting         | ery                                     | Bu          | t Sailing          | ing                | ed for 1                         | al Swim            | ness                   |   |                     | ding                    |                   | seshoe                      |   |
| 2:15 2:30 2:45   |  | Climbing | Bird Study                 | Plant Science             | Shotgun Shooting | Rifle Shooting | Archery                                 | Fishing     | Small Boat Sailing | Kayaking           | g (Reserv                        | Instructional Swim | repared                | Aid   | Pioneering          | n & Buil                | Moviemaking       | Metalwork (Horseshoe Bend)  |   |
| 2:15   |  |          | Bird S                     | Plant S                   | 55               |                |   |             | S                  |                    | Swimming (Reserved for 1st Year) | In                 | Emergency Preparedness | First Aid                                   | Pione               | Model Design & Building | Movier            | Metalw                      |   |
| 5 2:00   |  |          |                            |                           |                  |                |   |             |                    |                    | S                                |                    | Eme                    |   | · 10-               | Mod                     |                   |                             | e week  |
| 00 12:1  |  |          |                            |                           |                  |                |   |             | НЭІ                | רחא                |                                  |                    |                        |   |                     |                         |                   |                             | shout th  |
| 5 12:0   |  |          | ıt                         | ,                         |                  |                |   |             | ss 8               |                    |                                  |                    |                        |   |                     |                         |                   | _                           | n throug  |
| 0 11:4   |  |          | Fish & Wildlife Management | Reptile & Amphibian Study |                  |                |   |             |                    |                    |                                  |                    | ۱                      |   | rvival              | Suilding                | ,                 | (p                          | ie sessio   |
| 11:3   | (5   |          | llife Mar                  | Amphibi                   | oting            | Bu             |   |             |                    |                    | bo                               |                    | Archaeology            | First Aid                                   | Wilderness Survival | esign & E               | Chemistry         | hoe Ben                     | the sam   |
| 00 11:1  | n detail!  | Climbing | h & Wilc                   | ptile & ,                 | Shotgun Shooting | Rifle Shooting | Archery                                 | Fishing     | Canoeing           | Kayaking           | Swimming                         | Lifesaving         | Arc                    | _   | Wilder              | Model Design & Building | D                 | t Horses                    | dduring   |
| :45 11:  | am<br>r prograi  |          | Fis                        | Re                        | Shot             | Rifl           | ) ( ) ( ) ( ) ( ) ( ) ( ) ( ) ( ) ( ) ( |             |                    | _                  | S                                | ר                  |                        |   |                     | ~                       |                   | Welding (at Horseshoe Bend) | * Merit Badge pairings will be earned during the same session throughout the week |
| :30 10   | Brownsea Island Program<br>22 for First Year Camper pi                             |          | Science                    | ny                        |                  |                |   |             |                    |                    |                                  |                    | ing                    | & Rescue + Signs,<br>als, and Codes*        | ing                 | 50                      | ation             | We                          | gs will b   |
| 115 10   | sea Islar<br>irst Year   |          | Environmental Science      | Astronomy                 |                  |                |   |             |                    |                    | -                                |                    | Orienteering           | arch & Rescue + Sign<br>Signals, and Codes* | Woodcarving         | Inventing               | Space Exploration |                             | ge pairir   |
| 00:0   | Brown<br>-22 for F   |          | Enviro                     | 1                         |                  |                |   |             |                    |                    |                                  |                    | 0                      | Search &                                    | N                   |                         | Spac              |                             | erit Bad  |
| 9:30 9:45 10:00 10:15 10:30 10:45 11:00 11:15 11:30 11:45 12:00 12:15 2:00 | Brownsea Island Program<br>(see pages 21-22 for First Year Camper program details) | ing      | ce                         | rre*                      | Shotgun Shooting | ooting         | ery                                     | hing        | sing               | Small Boat Sailing | ning                             | ving               |                        |   |                     |                         |                   |                             | *   |
| 9:30 9   | taas)  | Climbing | tal Scien                  | ly + Natı                 | otgun S          | Rifle Shooting | Archery                                 | Fly Fishing | Canoeing           | nall Boa           | Swimming                         | Lifesaving         | work                   | ping  | work                | tics                    | onics             | ation                       |   |
| 9:00 9:15  |  |          | Environmental Science      | Mammal Study + Nature*    | S                |                |   |             |                    | Sr                 |                                  |                    | Leatherwork            | Camping                                     | Woodwork            | Robotics                | Electronics       | Exploration                 |   |
| 9:00   |  |          | Envi                       | Mam                       |                  |                |   |             |                    |                    |                                  |                    |                        |   |                     |                         |                   |                             |   |
|  | Brownsea<br>Island   | Climbing | Ecology /                  | Conservation              |                  | Field Sports   |   | Fish Shack  | in a significant   | rakelloni          | -                                | 500                |                        | Scoutcraft                                  |                     |                         | STEM Center       |                             |   |



# INGERSOLL SCOUT RESERVATION 2025 DAILY SCHEDULE

Updated on 6/14/2025

|           |            |        |           |                  |        |               |                               |  |          |             |      |                   |   |                          | obanie                | opanica on 0/ 14/ 2023           | 020        |
|-----------|------------|--------|-----------|------------------|--------|---------------|-------------------------------|--|----------|-------------|------|-------------------|---|--------------------------|-----------------------|----------------------------------|------------|
|           | 7:00       | 7:30   | 8:00      | 8:30             | 6 00:6 | 30 10         | :00 10:                       | 9:00 9:30 10:00 10:30 11:00                            | 11:30 12 | 12:00 12:30 | 1:00 | 1:30 2            | 2:00 2:30 3:00                            | 2:30 3:00 3:30 4:00 4:30 | 5:00 5:30             | 00:9                             | 00:2 08:9  |
|           |            |        |           |                  |        |               |                               |  |          |             |      |                   | Check-in/Swim Checks                      | vim Checks               | Catholic<br>Mass      |                                  |            |
| Sunday    |            |        |           |                  |        |               |                               |  |          |             |      |                   | Campsite Setup                            | e Setup                  | Interfaith<br>Service | Dinner                           |            |
| Monday    |            | Flags  | Breakfast | SPL<br>Meeting   |        | 2             | Merit Badges                  | dges   |          | Lunch       |      | Leader<br>Meeting | Merit Badges                              | Troop Time               | Flags                 | Dinner                           | Open Areas |
| Tuesday   |            | Flags  | Breakfast | SPL<br>Meeting   |        | N<br>naster F | Merit Badges<br>Position Spec | Merit Badges<br>Scoutmaster Position Specific Training | raining  | Lunch       |      | 0,                | Merit Badges<br>SM Pos. Spec.<br>Training | Troop Time               | Flags                 | Dinner                           | Open Areas |
| Wednesday |            | Flags  | Breakfast | SPL<br>Meeting   |        | 2             | Merit Badges                  | sebp   |          | Lunch       |      | Leader<br>Meeting | Merit Badges                              | Troop Time               | Familie               | Families Arrive<br>Dinner 5:15pm |            |
| Thursday  |            | Flags  | Breakfast | SPL<br>Meeting   |        | 2             | Merit Badges                  | dges   |          | Lunch       |      |                   | Merit Badges                              | Troop Time               | Flags                 | Dinner                           | Open Areas |
| Friday    |            | Flags  | Breakfast | SPL<br>Meeting   |        | 2             | Merit Badges                  | sebp   |          | Lunch       |      | Leader<br>Meeting | Merit Badges                              | Open Areas               |                       | Dinner                           |            |
|           |            |        | Camp      | Campsite Cleanup | anup   | $\neg$        |                               |  |          |             |      |                   |   |                          |                       |                                  |            |
| Saturday  | Breakfast* | rfast* | Troc      | Troop Checkout   | kout   |               |                               |  |          |             |      |                   |   |                          |                       |                                  |            |
|           |            |        |           |                  |        |               |                               |  |          |             |      |                   |   |                          |                       |                                  |            |

<sup>\*</sup> Saturday morning Breakfast will be Delivered to Campsite to allow troops to pack-up and clean.



# **INGERSOLL SCOUT RESERVATION** 2025 EVENING SCHEDULE

Sunday

Monday

Tuesday

Wednesday

Thursday

Friday

Saturday

Catholic Mass 5:00pm at Chapel

Dinner 5:45pm at the Dining Hall Opening Campfire
Troops will gather

at Dining Hall
at Dining Hall
flagpole at 8pm for
campwide
emergency drill &

place at the Chapel.

Campfire will take

flag ceremony.

Open Scoutcraft 7:00-8:30pm Brownsea Island

Open Eco-Con

7:00-8:30pm

Workshop
7:00-8:30pm

Open Shooting

Dinner served 5:15-

Family Night
Families arrive
starting at 5pm

Open Lakefront 7:00-8:30pm

7:00-8:30pm

Sports

Flag Ceremony and

OA Call-out Ceremony

Cuidell age

Open Fishing 7:00-8:30pm

7:00-8:30pm

Open STEM

7:15pm-8:30pm

Night Swim 7:00-8:30pm Open Climbing 7:00-8:30pm Night Zipline 8:30pm-10pm

Closing Campfire
Troops will gather
at dining hall
flagpole at 8pm for
flag ceremony.

Campfire will take place at the Chapel.

Do Laundry!
A Scout is Clean.
Thanks for a great,
week at camp!

There may be changes to evening programs listed above due to weather or unforeseen events. Specialty programs may also become available that are not listed. Any changes to evening program activities will be announced at flag ceremonies and via the Remind App (for SPL's and Leaders).

# ISSU SELECTION OF THE PROPERTY OF THE PROPERTY

### **Adult Leader Opportunities**

### Merit Badge's

Scoutmaster Merit Badge (1) — Designed for leaders to get the most out of their camp experience by taking part in activities and trainings during the week of camp. Visit program areas, complete Nap-On-Safely, Stand-up-Paddleboard, help a staff member teach a merit badge, are just a couple of the requirements for the Scoutmaster Merit Badge. Grab a requirement sheet from the Camp Office and start a fun week working to receive your Merit Badge.

### **Adult Leader Trainings**

**Tuesday - Scoutmaster Position Specific Training** 

(Shotgun Building)

9:00 AM—12:00pm and 2:00pm—3:30pm

This training is intended to provide Scoutmasters and Assistant Scoutmasters with the information and tools they need to conduct a successful program.

**Wednesday** - Youth Protection Training (Leaders Lounge)

10:00 AM-11:30 AM

Required for all registered Scouters.

**Thursday** - Weather Hazards (Leaders Lounge)

11:00 AM-11:50 AM

Become trained in ways that your unit can be better prepared for various weather situations, when planning camping trips and outdoor activities.





### **Outpost Programs**

Outpost Programs are an opportunity for your troop to enjoy a meal at one of the program areas and then enjoy exclusive, themed program activities.

Select your troops Outpost preferences online when you sign up for Merit Badges.

### **Chuckwagon Dinner at Horseshoe Bend -**

Take a step into the Western Frontier at Horseshoe Bend where the old west comes alive. Enjoy a Chuckwagon Dinner and activities such as horseshoes, lassoing, branding, and blacksmithing. Gather at the Fish Shack at 5:15pm where a staff member will meet you and take you to the old west at Horseshoe Bend.



Axe Yard Breakfast at Paul Bunyan - Travel back to a 19<sup>th</sup> century logging camp, where its residents will bring the era to life. Branding irons, cross cut saws, logging games, tomahawks, and a Paul Bunyan sized breakfast will fill up the morning activities. Adult Leaders are asked to assist the logging camp residents with activities. Long pants and sturdy shoes are required for

spar pole climbing. Meet at the Paul Bunyan Arch at 6:45am.







### **Camp-wide Programs**

Night Zip – Come to the Climbing Tower to zip down the line after it gets dark. With the lights, you will get the feeling you are an airplane landing on a runway. Space to participate in this program is limited; sign up at the Trading Post during camp.





**BSA Mile Swim** – No need to sign up, just attend 2 of the required practice sessions, after that scouts are eligible to attempt he mile swim test. Those that complete the test earn the BSA Mile Swim Award.

**Open Areas**—At various times throughout the week, each program area will have an Open Night, where fun activities will be made available for Scouts regardless of whether they are participating in

any merit badges in that area.
This is the perfect chance to see all areas of camp and get the most out of your week of summer camp!









The Order of the Arrow — the National Honor Society of Scouting America — is active and visible all summer at Ingersoll Scout Reservation. From weekly call-outs and fun activities for all Scouts, and the Summer Camp Participation Award, Wenasa Quenhotan #23 Lodge brings fun, ceremony, service, and lasting memories to each week of camp. This summary will be supplemented by detailed information available from the OA Camp Coordinator during each week of camp.

### **Weekly Call-Out Ceremony**

- Wednesdays June 11, June 18, and June 25
- The Call-Out Ceremony recognizes those Scouts and Leaders who have been selected by their peers to as someone who goes above and beyond in living the Scout Oath and Law
- All family members and Family Night guests are invited to stay for this exciting, memorable ceremony as Scouts and Scouters begin their journey towards membership in Scouting's National Honor Society, founded on the principles of Brotherhood, Cheerfulness, and Service
- Ceremony begins after dinner on Wednesday night.

### **Annual Dues (for members of Wenasa Quenhotan Lodge)**

To participate in OA activities, you must be current on your annual dues. 2025 dues of \$22 can be paid online at wq23.org.

### **Out-of-Council Participation**

- We welcome our brothers from other lodges and invite them to participate fully in OA activities.
- Out-of-council candidates may be called out at ISR if an out-of-council letter is presented to the Camp Chief at the beginning of camp.

www.wq23.org



### **OA Summer Camp Participation Award**

- Units with OA members will have the opportunity to receive a special OA
   Summer Camp Participation Award—a patch for each member of the unit and a ribbon for the unit flag.
- Applications are available on the lodge website, at ingersollbsa.org/resources. Copies are available in the camp office during summer camp.
- Out-of-council units are eligible for this award.
- Find the OA Summer Camp Participation Award worksheet at <u>www.wq23.org/form-downloads</u>
- Requirements
  - 1. The Senior Patrol Leader attends the SPL Meetings
  - 2. At least one adult leader (the same adult) must stay with the troop for the entire camping week.
  - 3. At least 60% of Scouts 17 years of age and younger that are registered with the troop must be in camp for the entire camp session. Scouts in camp with the troop that are not registered with the troop do not count toward the 60% requirement.
  - 4. The unit has an Order of the Arrow Troop Representative.
  - 5. All Scouts in camp who have been inducted into the Order of the Arrow (meaning they have completed their Ordeal) have paid their current year membership dues.
  - 6. Participate in a troop service project while at camp.

An <u>out-of-council</u> troop may qualify for the award by doing the following:

- 1. Meet the first three requirements listed above for W. D. Boyce Council Troops
- 2. Participate in a troop service project while at camp.







### Camp Staff

Serving as a member of the summer camp staff can be a fantastic learning and growing experience for young leaders. Summer camp staff members have the responsibility for working with the units to provide a high quality, safe, and fun experience for hundreds of campers over the course of the summer.

Staff members must be at least 16 years old prior to employment and must display talent, patience, integrity, and enthusiasm, and be committed to living up to the Scout Oath and Law. Applications are to be completed online at <a href="https://wdboyce.org/ingersoll/">https://wdboyce.org/ingersoll/</a>



### **Counselor-in-Training Program**

A Counselor-in-Training (CIT) program is available to Scouts that are 14 or 15 years of age. CIT's will be assigned to assist in various program areas where they will gain experience and skills. Weekly rotation will allow them to have a better understanding of all facets of camp staff duties and responsibilities. The CIT program is a vital part of the camp staff; these counselors are the future summer camp staff. CIT training and supervision is provided by the Camp Commissioner, and other administrators. Staff application, interview, and recommendations are necessary before considering acceptance. To apply for a CIT position

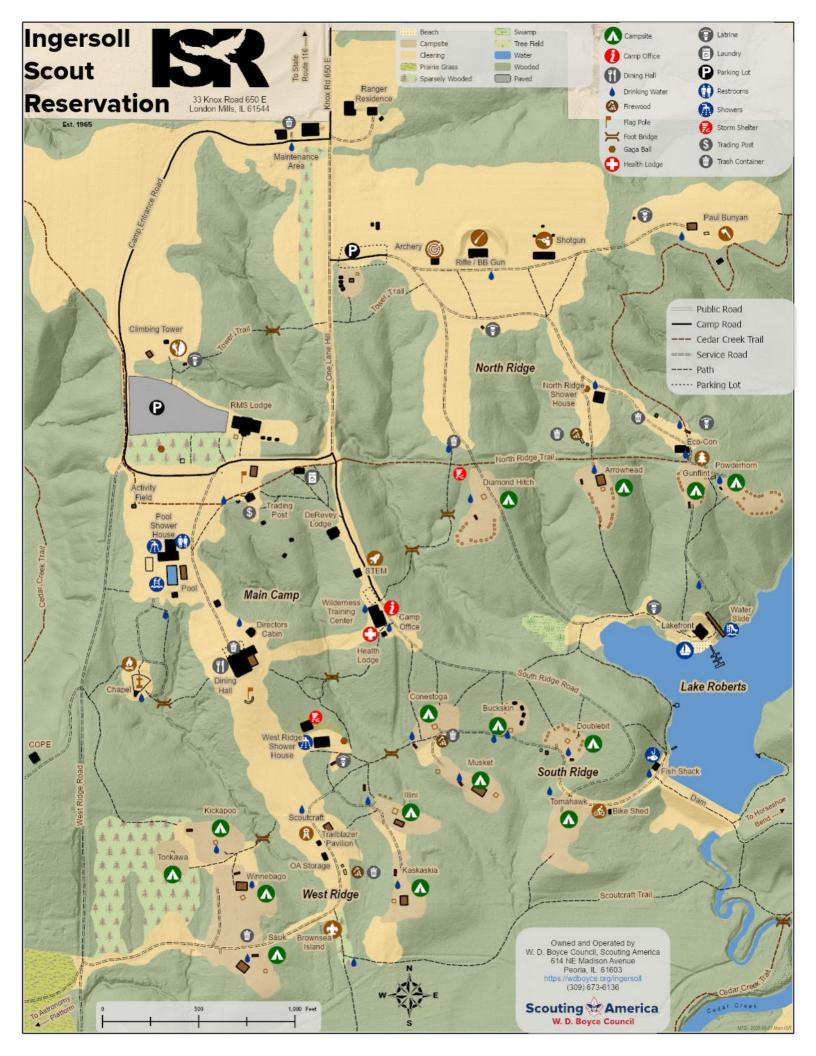
go to https://wdboyce.org/ingersoll/

### **Wilderness Counselors**

The W. D. Boyce's Outdoor Program Committee is forming a group of volunteers to help support and aid the ISR Summer Camp Staff. The Wilderness Counselors are a group of program experts that help train the Merit Badge Instructors at summer camp during Staff Week and provide support



throughout the summer. If you have a interest in helping ISR become the best it can be and are willing to come out at least one day during Staff week, then this is your opportunity. Please fill out the Wilderness Counselor interest form at: https://wdboyce.org/ingersoll/





### **Final Checklist**

| This Checklist will be helpful in ass | sisting Unit Leaders to make a final recap before embarking for camp. |
|---------------------------------------|---|
| Current BSA Health an                 | d Medical Record forms completely filled out and signed               |
| Roster of Scouts/Adult                | ts with addresses and phone numbers                                   |
| Transportation coordi                 | nated   |
| All fees paid                         |   |
| Unit Camping Equipme                  | ent   |
| Unit Program Equipme                  | ent   |
| Unit Records as neede                 | ed .  |
| Sufficient Adult Leade                | rship   |
| Parents aware of all pl               | ans   |
| Emergency phone nun                   | nbers with the unit at camp, and emergency numbers of camp at homes   |

### **Preparing for 2025 Summer Camp**

Planning for Summer Camp should start several months before your unit arrives at camp. As a Scoutmaster, it is your responsibility to ensure your Scouts are prepared to set and accomplish their personal goals.

**Find out what your Scouts want to do**—Schedule a few minutes at your troop meeting to talk about camp. If most of your Scouts are first years campers you could show slides of your troop's previous trips to camp. Keep a list of each Scout's personal goals and help guide them to have the best camp experience.

**Meet with Patrol Leader' Council**—Ask the Scouts to discuss what to do at camp as a Patrol or Troop. Encourage them to be creative and prepare in advance for roll call, skits, and songs to perform and what Outpost Programs they would like to do as a Troop while at camp.

**Meet with your Troop Committee**—They can help you and the Troop be successful. Discuss such items as transportation, equipment, and finances. Identify which adults will be staying for the whole week and which will be there part of the time. Make sure you have two deep leadership at all times.

### For Further information contact:

W. D. Boyce Scout Service Center 614 N. E. Madison Ave Peoria, IL 61603 Phone: 309-673-6136 wdboyce.org/ingersoll

**ISR Camp Director:** 

Scott Fishel scott.fishel@wdboyce.org

Council Camp Executive: Collin Martis collin.martis@scouting.org 309-673-6136 ext. 128



### **Scout Release from Camp Request**

### Instructions

Scouts desiring to leave camp prior to the unit's departure or not as part of the unit must have a release signed by their parents and approved by the unit leader. Scouts will normally be permitted to leave only when accompanied by their parents. The form below must be used in handling all such departures. In an emergency, it may not be possible for a parent or guardian to sign the release. In that situation sufficient information must be recorded attesting to the telephone call or means of communication by which word arrived asking for the release of the scout. This information should document the person from whom the call was received, verify telephone confirmation of the parent asking for release of the Scout and give detailed reasons for the requested release.

Scout Requested to be Released:

| Home Address:  |  |                                   |                                      |                        |
|--|--|-----------------------------------|--------------------------------------|------------------------|
| Home Council:  |  |                                   |                                      |                        |
| Reason for request to Leave  | :  |                                   |                                      |                        |
| Date of Release:   |  |                                   |                                      |                        |
| Adult Accompanied By:  |  |                                   |                                      |                        |
| Date of Return:  |  |                                   |                                      |                        |
| In signing this request for re<br>parents or guardians mutua<br>BSA or its representatives sh<br>The request is made by (par | lly acknowledge that nall not be held liable | there will be no reforming to the | refund of the ca<br>ne Scout's perso | mp fee: and that the   |
| Parent or Guardian Signatur  | ·e:  |                                   |                                      |                        |
| Address:   |  |                                   |                                      |                        |
| Telephone:   | Red  | quest made (Date                  | & Time):                             | _                      |
| Unit Leader Approval:  |  |                                   |                                      |                        |
| ON-SITE RELEASE  |  |                                   |                                      |                        |
| Before leaving the campsite  | or troop, scouts mus                         | st check-out with                 | their unit leade                     | r and the camp office. |
| Signed by Unit Leader:   |  | Unit:_                            |                                      | Date:                  |
|  |  |                                   |                                      |                        |



### **Swim Classification Procedures**

The swim classification of individuals participating in a Scouting America activity is a key element in Safe Swim Defense and Safety Afloat. These swim classification tests are a foundational unit of the Aquatics Continuum.

All persons participating in BSA aquatics are classified according to swimming ability. The classification tests and test procedures have been developed and structured to demonstrate a skill level consistent with the individual's circumstances in the water.

### **ADMINISTRATION OF SWIM CLASSIFICATION TEST**

### **OPTION A** (at camp):

The swim classification test is completed the first day of camp by Camp Aquatics personnel.

### **OPTION B** (before camp by a verified, qualified instructor):

The swim classification test is completed by the unit under the supervision of a qualified instructor (BSA Lifeguard, Red Cross Lifeguard, or equivalent). A complete swim roster listing each persons' swim level, along with verification of instructor's qualifications/ credentials MUST be turned in upon camp check-in.

### REGARDLESS OF WHERE OR WHEN THE SWIM TEST IS GIVEN THE FOLLOWING PROCEDURES APPLY:

- The test is given one-on-one. The test administrator and the swimmer are buddies during the administration of the test.
- **Each component of the test is important.** The test must not be changed either to assist the Scout or to expedite the process.
- The test must be completed without aid or support. Aid includes lifejackets, wetsuits, fins, etc. Swim goggles may be used to avoid eye irritation.
- Swim tests must be renewed annually, preferably at the beginning of the outdoor season.

### TO THE SWIM TEST ADMINISTRATOR

### **SWIMMER'S TEST:**

Jump feet first into water over the head in depth, level off, and begin swimming. Swim 75 yards in a strong manner using one or more of the following strokes: side stroke, breaststroke, trudgen, or crawl; then swim 25 yards using an easy resting back stroke. The 100 yards must be swum continuously and include at least one sharp turn. After completing the swim, rest by floating.

### **BEGINNER'S TEST:**

Jump feet first into water over the head in depth, level off, swim 25 feet on the surface, stop, turn sharply, resume swimming as before, and return to starting place.

<sup>\*</sup> The Camp Aquatics Director may require a test of anyone who completed the classification outside of camp.

### Swim Classification Record

(Changes and/or corrections to the following chart should be initialed and dated by the test supervisor.) Unit Number\_\_\_\_\_ Date of Swim Test Swim Classification Medical Full Name (Print) Recheck Non-Swimmer Beginner Swimmer (Draw lines through blank spaces) Parts A-B 1 2 3 4 5 6 7 8 9 10 11 12 13 14 15 The swim classification test performed at a unit level should be conducted by one of the following council-approved resource people: Aquatics Instructor, BSA; BSA Lifeguard; BSA Swimming & Water Rescue; or other lifeguard, swimming instructor, etc. Test administrators should utilize chapter 5 of the BSA Aquatics Supervision Guide. NAME OF PERSON SUPERVISING & FACILITATING THE SWIM TEST:

#19-122 page 1 of 2 Revised: March 2022

Signature

Expiration Date if applicable

Print Name

Type of Authorization/Training

(Attach a copy of certification if required by council procedure)



### **Cache Lake Invitation**



### **Cache Lake History**

One of the W. D. Boyce Council's best kept secrets is its very own borderland camp.

The Council Outpost Camp of the W. D. Boyce Council, B.S.A., Peoria, Illinois, is located in Bach Bay on Sand Point Lake in beautiful S. W. Ontario, Canada. The location is about 650 miles north of Peoria, with the access point being Crane Lake, Minnesota, 28 miles east of Orr, Minnesota. The last eight miles to camp is over water by boat.

The camp was originally built in 1962 on Brown's Bay of Sand Point Lake, Minnesota, on leased state forest land by a group of Scouters from the Corn Belt Council in Bloomington, Illinois. The Cache Lake facility was conceived by J. N. Bach of Forrest, Illinois, as a camping site specifically to keep older boys interested and active in the Boy Scout camping program.

The camp has several buildings including a bunk house that sleeps up to 40 and can be divided into separate sleeping areas for co-ed use, a fully equipped dining hall, a boat house with fish cleaning facilities, hot showers and even electricity for refrigeration and lights. This Northwoods camp offers endless aquatic program opportunities including boating, canoeing, fishing, swimming, sailing, water skiing and much more!

### **Unit Eligibility Policy**

The W. D. Boyce Council is blessed with two exceptional Scout Camps – Ingersoll Scout Reservation, and Cache Lake in Canada. To recognize, reward, and incentivize patronage of both, the W. D. Boyce Council, and Cache Lake Committee have updated the eligibility standards to attend Cache Lake.

- 1. Troops from outside the W. D. Boyce Council who patronized Ingersoll Scout Reservation as their Primary Summer Camp are invited to enter the annual Cache Lake Summer Adventure Drawing.
- 2. Beginning with the 2024 Cache Lake drawing (treks in 2025), only those Troops who attended Summer Camp at the Ingersoll Scout Reservation during at least one of the previous two years will be eligible to attend Cache Lake. Eligibility for Venture Crews to attend Cache Lake will be based on their associated Troops attendance at Ingersoll Scout Reservation.

These changes apply to both a unit's participation in the drawing, and their ability to attend as a guest of the Troop who won the drawing. In addition, when weeks at Cache Lake become available, preference will be given to those Troops who attended Summer Camp at Ingersoll Scout Reservation before the slots are opened to units who have not camped in council the previous two years.