

# University of Scouting - CT Rivers & CT Yankee Councils Class Catalog

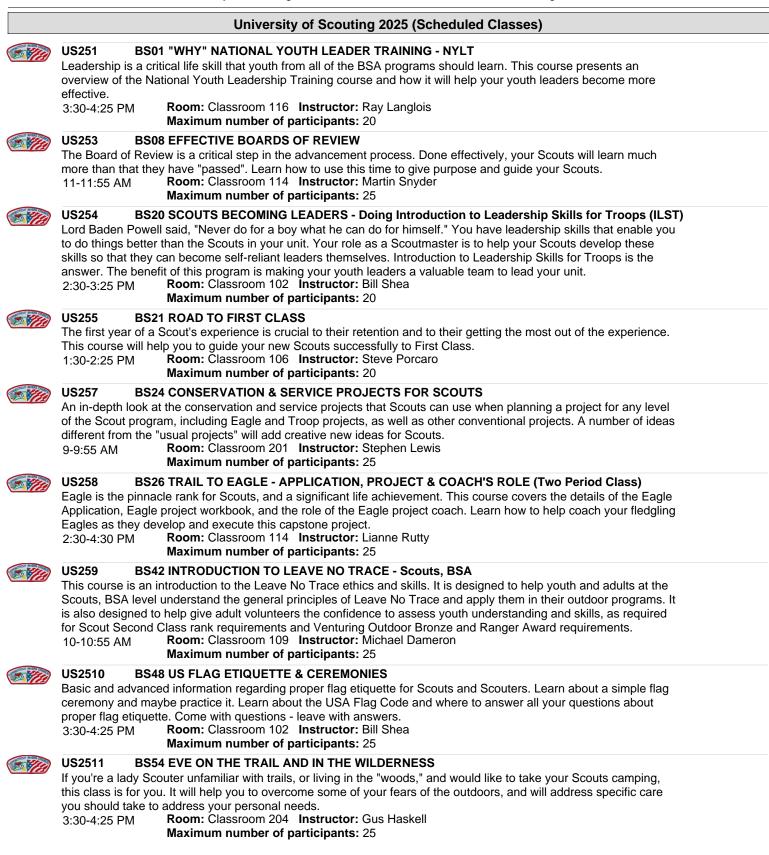
#### **Event Contacts**

Name	Title	Phone	Email
Dave Schulz	CT Rivers University of Scouting Provost	860-829-2160	david.schulz@us.abb.com
Mike Rutty	CT Rivers Program Chair	860-558-8888	mwr90@aol.com
Bill Shea	CT Rivers Council Training Chair	860-833-8588	william.shea@sbcglobal.net
Donna Wesolowski	CT Yankee Council Training Chair		donnaweso@optimum.net
Lucas Blinn	CT Rivers Senior District Executive - Western District	203-500-8747	Lucas.Blinn@scouting.org

Scouting America. Connecticut Rivers Council

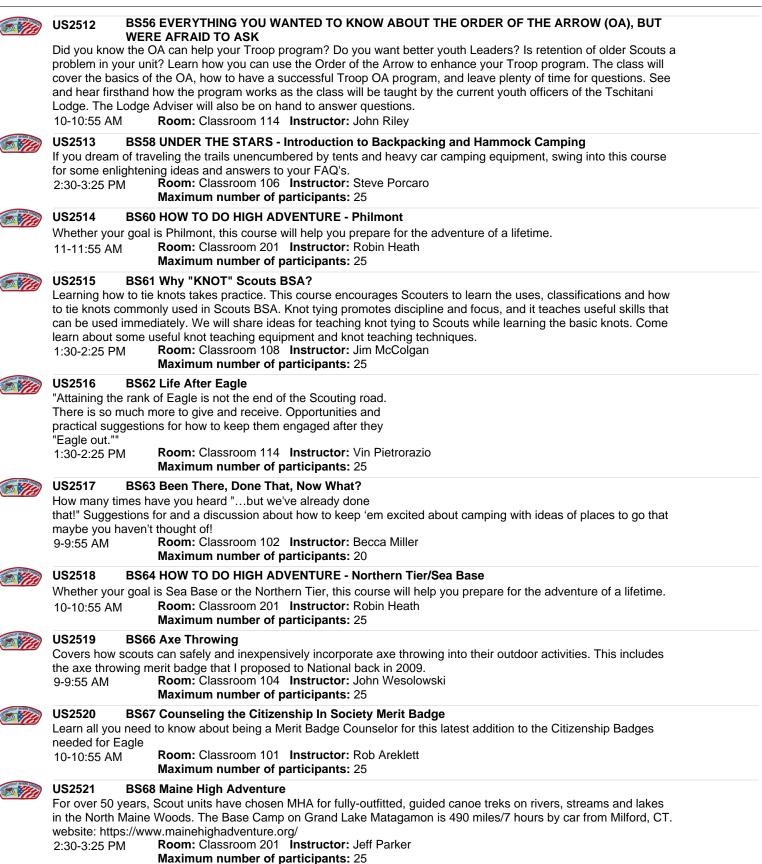












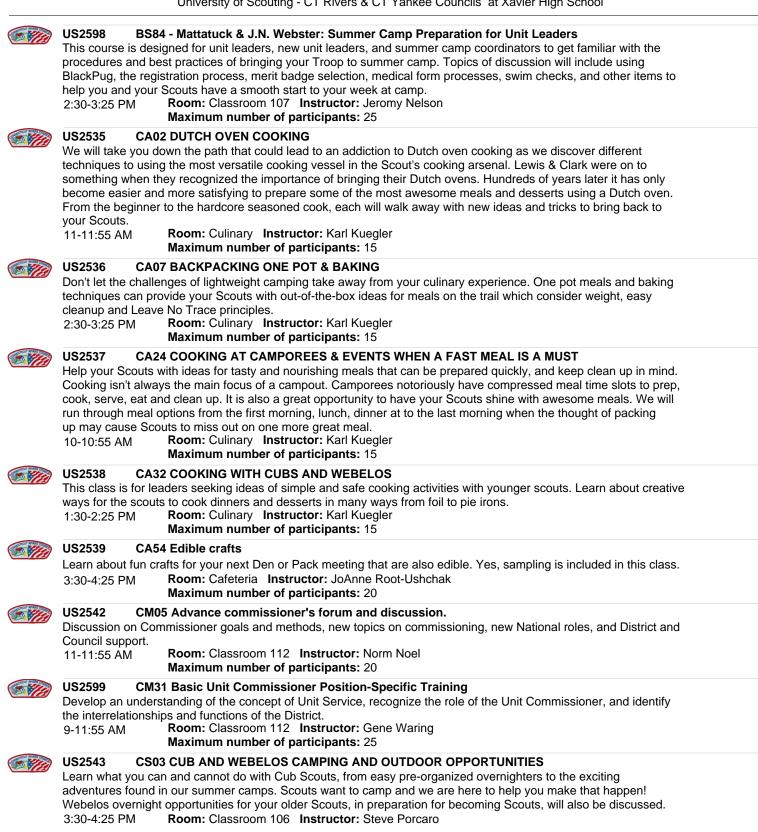




US2522 E	3S69 Tips & Hacks for Safe Winter Camping
How to lead a s 10-10:55 AM	safe and awesome winter experience in the snow and cold <b>Room:</b> Classroom 102 Instructor: GR Nash Maximum number of participants: 25
Covers cycling	<ul> <li>BS70 Cycling without Traffic</li> <li>options on paved trails. The course includes specific trails you can take on day trips or weekend trips.</li> <li>so includes tips on taking these specific trips</li> <li>Room: Classroom 104 Instructor: John Wesolowski</li> <li>Maximum number of participants: 25</li> </ul>
	3S71 Scouts BSA Special Circumstance he lack of engagement and cooperation in the troop after Covid. Room: Classroom 101 Instructor: Daniel Marazita Maximum number of participants: 25
	<b>3S74 Gardening Merit Badge</b> make this merit badge more interesting. This describes some unique flowers and plants to grow, and
	<ul> <li>3S75 Youth Led Culture</li> <li>ng discussion on the impact of youth-led culture within Scouts BSA and its influence on leadership</li> <li>Room: Classroom 204 Instructor: Jeff Guzauckas</li> <li>Maximum number of participants: 25</li> </ul>
This course is procedures and registration pro	<b>3S77 Sequassen Summer Camp Preparation for Unit Leaders</b> designed for unit leaders, new unit leaders, and summer camp coordinators to get familiar with the d best practices of bringing your unit to summer camp. Topics of discussion will include the beess, merit badge selection, medical form processes, swim checks, and other items to help you and ave a smooth start to your week at camp. <b>Room:</b> Classroom 108 <b>Instructor:</b> Michael Migliore <b>Maximum number of participants:</b> 25
Covers: how to	<ul> <li>BS78 Hiking MB Prep</li> <li>Select appropriate hikes, jobs on the hike, dealing with rain and snow, hiking safety, hiking etiquette, ne hike, and a sample of specific hikes.</li> <li>Room: Classroom 104 Instructor: John Wesolowski</li> <li>Maximum number of participants: 25</li> </ul>
Eagle is the pir Scouts and the	<b>3S80 Life to Eagle</b> nnacle rank for Scouts, and a significant life achievement. This course provides guidance to help eir parents thru the Life Scout to Eagle process. Discussions review the key tasks and MB requirements Eagle Scout Rank, and discusses Eagle Scout project approach and planning that needs to be done to ss <b>Room:</b> Classroom 101 Instructor: Rob Areklett Maximum number of participants: 25
ALL successfu	<ul> <li>3S82 Using the Patrol Method</li> <li>I Troops make effective use of the Patrol Method. Plus, the Patrol Method makes the Scoutmaster's job</li> <li>r. Learn how to use the Patrol Method in ANY Troop</li> <li>Room: Classroom 108 Instructor: Joe Ushchak</li> <li>Maximum number of participants: 25</li> </ul>
	3S83 In-person Merit Badge Counselor Position Training Counselor Training course. Room: Classroom 101 Instructor: Bill Landry Maximum number of participants: 25









	US2544 CS	609 GAMES GALORE
	Scouts of all age 9-9:55 AM	<ul> <li>Is love a good game. Come learn some great games to keep all your members happy.</li> <li>Room: Classroom 116 Instructor: Mark Schneider</li> <li>Maximum number of participants: 25</li> </ul>
	Do you need to s	<ul> <li>Campfire planning</li> <li>start or rebuild a strong campfire program in your pack? Join this session for all the tools to</li> <li>goal! Campfires are SO much fun for Cub Scouts.</li> <li>Room: Classroom 116 Instructor: Chip Goss</li> <li>Maximum number of participants: 25</li> </ul>
<b>MA</b>		S15 SIMPLE KNOTS ARE "KNOT" HARD Ig knot tying to Cub Scouts while learning the five basic knots used by the Wolf, Bear and Webelos. Room: Classroom 108 Instructor: Jim McColgan
	This is an overvi	<ul> <li>Barbard AND PACK ADMINISTRATION</li> <li>ew course that focuses on all aspects for administration of a Cub Scout unit. It includes organization, anning, recruiting leaders and succession planning.</li> <li>Room: Classroom 109 Instructor: Seth Strohecker</li> <li>Maximum number of participants: 25</li> </ul>
	Webelos: the ne	<ul> <li>S26 THE NEXT LEVEL OF SCOUTING - WEBELOS TO SCOUT TRANSITION</li> <li>xt level of Cub Scouting. Learn techniques for teaching, interaction, and advancement. Covered are ty badge ideas, crossover and beyond. Proper preparation for advancement ensures success in</li> <li>Room: Classroom 112 Instructor: Jeff Clark</li> <li>Maximum number of participants: 25</li> </ul>
	Learn how to cho	<ul> <li>636 SKITS AND WALK-ONS</li> <li>bose, prepare and deliver fun skits that build confidence for your scouts. We will discuss strategies</li> <li>yes, perform a little theory-to-practice.</li> <li>Room: Classroom 109 Instructor: Chip Goss</li> <li>Maximum number of participants: 25</li> </ul>
	Learn about cha participation usir	640 HIKING IN CONNECTICUT FOR CUB AND WEBELOS Illenging and exciting hikes for Cubs and families in Connecticut. Learn how to encourage ing incentives and rewards. Learn what you can and cannot do with Cub Scouts, from easy pre- events to family events done independent of the pack. Scouts enjoy hiking and we are here to help appen! Room: Classroom 109 Instructor: GR Nash Maximum number of participants: 25
	Regardless of yo training, leaders would aid in mak how to stay conr and Dens that ar	At THE CUB SCOUT WITHIN YOU but tenure within scouting, each leader is called into the role for a variety of reasons. Within this will be offered the opportunity to exploring their path on the scouting journey, to evaluate what king it more meaningful and enriching the future within scouting. Leaders will be offered ideas on nected with the part of scouting that is both fun and playful while engaging in the needs of the Packs re served. Ideas and suggestions on how to run playful den and Pack meetings will be provided as community options for bringing some fun into your activities. <b>Room:</b> Classroom 103 Instructor: Carolyn Janis Maximum number of participants: 30
	An informational cub needs and the intervention idea	642 THROUGH THE EYES OF THE CUB look on how to approach each cub scouting level utilizing a developmental approach for what the he leadership style to match those needs. Utilizing play based ideas, leaders will be offered s and suggestions on how to meeting the scouting needs within their dens. Structural suggestions in a developmentally appropriate den and pack meeting will only enhance your cub's experiences. Room: Classroom 103 Instructor: Carolyn Janis Maximum number of participants: 25





Scout Life surveys should become an recruitment of new	<b>3 FISHING: THE ANSWER TO CUB RECRUITMENT</b> show that Cubs (boys and girls) love to fish! The presentation explains why and how fishing outdoor activity that Packs can use to both improve their overall outdoor program and aid youth into Cub Scouting. Scouters will learn how to tap the resources and training needed to happen through the Certified Angling Instructors in their Council. Room: Classroom 106 Instructor: Brian Beck Maximum number of participants: 25
This course is an in Cub Scout level un	4 INTRODUCTION TO LEAVE NO TRACE - Cub Scouts ntroduction to the Leave No Trace ethics and skills. It is designed to help youth and adults at the iderstand the general principles of Leave No Trace and apply them in their outdoor programs. It is elp give adult volunteers the confidence to assess youth understanding and skills, as required for es. Room: Classroom 109 Instructor: Michael Dameron
	6 Ways to utilize Den Chiefs the Den Chief course and oath, as well as ideas for immediate application and troubleshooting. Room: Classroom 108 Instructor: Jennifer St. Sauveur-Dandurand Maximum number of participants: 15
	<ul> <li>9 Neurodivergent learners in Cub Scouts</li> <li>earch and resources to help support your neurodivergent Scouts with immediate application to</li> <li>Room: Classroom 116 Instructor: Jennifer St. Sauveur-Dandurand</li> <li>Maximum number of participants: 25</li> </ul>
Are you a Cubmas	3 Keeping your Pack strong: Youth Recruitment ter or membership chair struggling with recruitment? Maybe you need a fresh set of ideas? Join in about effective youth recruitment tools and strategies to keep your pack strong! Room: Classroom 116 Instructor: Seth Strohecker Maximum number of participants: 20
	5 Cub Scout Hike Planning entials of hiking with cub scouts, plus local trails appropriate for cub scouts. Room: Classroom 104 Instructor: John Wesolowski Maximum number of participants: 25
	6 Cubs with special needs ge the youth and allow them to do their best! Room: Classroom 101 Instructor: Daniel Marazita Maximum number of participants: 25
	7 Making the Cub Scout program POP! ative pack activities that will be a memorable crowd pleaser. Room: Classroom 112 Instructor: Jeff Clark
Being active in the	<ul> <li>B - Don't Lose your Cub Scouts! - The Summertime Camp Experience</li> <li>summer is easier than you think! Lots of options for summer camp experiences during the day,</li> <li>ght, learn how to earn an award and make it fun and take advantage of Council run programs in</li> <li>Room: Classroom 202 Instructor: Daniel Albert</li> <li>Maximum number of participants: 25</li> </ul>
Discuss the essent	1 PROGAM PLANNING AND FUNDING tials for effective planning and learn how the experts plan for success. Use these essentials to unit programs and special events and get some new ideas on how to earn the money to do the Room: Classroom 110 Instructor: Dave Schulz Maximum number of participants: 8





Learn about what t	<ul> <li>MISUNDERSTOOD YOUTH</li> <li>o do when a scout presents with behaviors that are hard to understand. Every pack or troop has challenges to their leaders. Discussion will cover ways to understand and work successfully with e.</li> <li>Room: Classroom 103 Instructor: Carolyn Janis</li> <li>Maximum number of participants: 25</li> </ul>
Ceremonies are an	5 EFFECTIVE CEREMONIES important part of the Scouting experience. Learn tips on conducting effective ceremonies when an for them, and when you don't. Room: Classroom 110 Instructor: Alistair Whetham Maximum number of participants: 25
Hiking remains a fu	<b>D HIKING IN CONNECTICUT</b> Indamental Scouts BSA activity. Learn about preparing yourself and your equipment for a hike, y opportunities for exploring the hiking trails and opportunities in the state of Connecticut. <b>Room:</b> Classroom 112 Instructor: Jeff Clark
This class will cove	2 Committee Chairs: How to organize your committee or how to split up all the responsibilities of the unit committee into small, understandable pieces so unteers can split up the workload and make it more manageable. Room: Classroom 202 Instructor: Jacob Cedusky Maximum number of participants: 25
	<b>3 Unit Fundraisers</b> to interact effectively with the public and provide funding to fulfill the needs of the unit and/or the <b>Room:</b> Classroom 203 Instructor: Jim Patterson Maximum number of participants: 25
	<ul> <li>Adult Leader Recruitment         ne lifeblood of the unit. We will cover the most effective strategies, approaches, and techniques to             ders.         Room: Classroom 202 Instructor: Jacob Cedusky      </li> <li>Maximum number of participants: 25</li> </ul>
Every Scout, Scout the program and m	I Telling your Scouting Story ter and family has a story- from memorable activities to why they're in Scouting to long legacies in ore. Learn how you can leverage YOUR story to grow your unit, engage alumni, promote your ate families with this interactive training sessions. Room: Classroom 110 Instructor: Robin Heath Maximum number of participants: 30
Come learn how to	2 Religious emblems encourage our youth members to grow stronger in their faith. Room: Classroom 202 Instructor: Ken Lee Maximum number of participants: 30
Tracking the Scout	I Scout Book ing Experience from Tiger to Eagle. From the first knot tied to final hours of service performed, ey like no other. Scout Book ensures not a moment is missed. Discussion about using Scoutbook Room: Classroom 110 Instructor: Adam Gerstein Maximum number of participants: 30
	2 Orienteering and Navigation of determining direction, finding your position on a map, and using a map to navigate a trail. Room: Classroom 104 Instructor: John Wesolowski Maximum number of participants: 30
US2577 GS6 <sup>-</sup>	I Motivating Scouters to become trained
9-9:55 AM	Room: Classroom 203 Instructor: Donna Wesolowski Maximum number of participants: 30





US2578GS63 Communication Skills; Public Speaking Made Easy (or at least not frightening)Communication Skills: In this session we'll talk about the little things you can do to take your comfort (or lack thereof) of public speaking to the next level.9-9:55 AMRoom: Classroom 110Instructor: William Esler Maximum number of participants: 25
US2579 GS65 Communications - Tools and Resources Did you know there are tools, resources and support available to you from the Connecticut Yankee Council and the Boy Scouts of America? Be prepared for recruiting, engagement and more with good communication tools. 11-11:55 AM Room: Classroom 106 Instructor: Chip Goss Maximum number of participants: 30
US2580GS66 BSA Fishing BasicsA one hour course that will teach any adult or youth all that they need to know to start fishing successfully.9-9:55 AMRoom: Classroom 106 Instructor: Brian Beck
US2581       GS74 COUNSELING SKILLS         Counseling is an effective method for experienced leaders to assist unit leaders to develop their potential.         Counseling is the art of helping others arrive at the right answer by their own analysis of the situation and the facts.         As a Scouter, you should develop your counseling skills.         10-10:55 AM       Room: Classroom 203 Instructor: Gary Burke Maximum number of participants: 30
US2582       GS76 HOW TO GROW YOUR UNIT         In this session, you'll learn how to grow your unit, with the help of CT Rivers Council Program Growth Specialist, Ricki         Ann Levesque. During this time, we will discuss best practices on how to plan and execute a productive joining night         and learn about resources available from your council staff.         1:30-2:25 PM         Room: Classroom 203         Instructor: Ricki Ann Levesque         Maximum number of participants: 30
US2583 GS78 UNIFORMS -WHY, HOW, AND WHEN TO WEAR THEM Learn the basics of the Scout uniform: why is there a uniform, when and how do you wear it, and when do you not wear it? What is a "Class B" uniform? Discussion will include insignia, patches, the badge sash, and ways units may personalize the uniform, as well as ideas to make uniforming more affordable. 2:30-3:25 PM Room: Classroom 110 Instructor: Bill Landry Maximum number of participants: 25
US2584       HS14 INTRODUCTION TO HIKING and WILDERNESS FIRST AID         Learn how to identify and treat emergency medical conditions that may be encountered while hiking in order to preserve life, prevent further injury, and promote recovery. Introduction to and summary of the material covered in the 16-Hour Red Cross Wilderness First Aid/CPR/AED Course.         1:30-2:25 PM       Room: Classroom 201       Instructor: Don Corne Maximum number of participants: 30
US2585HS16 COPING WITH ADHD IN YOUR SCOUTING UNITAttention Deficit/Hyperactivity Disorder is something that can be encountered in any Den or Troop. It is important to understand the strengths and challenges present to develop strategies to help manage the needs of these Scouts.This is a review of the diagnostic criteria with some guidelines for management and support.2:30-3:25 PMRoom: Classroom 103Instructor: Julie Nash Maximum number of participants: 30
US2586       HS17 COPING WITH FOOD ALLERGIES IN YOUR SCOUTING UNIT         There is a great range of dietary restrictions that we encounter in a Scout Troop, from sensitivities to certain foods, all the way to full allergic reactions. This session is an introduction to the managing the different types of allergic responses and how to create a safe environment for our Scouts.         10-10:55 AM       Room: Classroom 111         Instructor: Sandy Payne         Maximum number of participants: 30
US2588       HS24 Stop the Bleed (Two Periods)         Two Period Class. Stop the Bleed continues to empower the general public to make a difference in a life-threatening emergency by teaching the basic techniques of bleeding control.         1:30-3:25 PM       Room: Classroom 204         Instructor: Stan Chartoff Maximum number of participants: 30





US2589HS28 IMPORTANCE OF NATURE IN CHILDREN'S DEVELOPMENT AND SCOUTINGThere is a growing body of research evidence showing support for the theory that children who have opportunities to connect with nature have a reduced level of stress, increased focus, improved self-discipline, and decreased behavioral problems. Learn about the research and benefits of incorporating more nature in the Scouting program and be introduced to play therapy. 3:30-4:25 PMRoom: Classroom 103Instructor: Julie Nash Maximum number of participants: 30
US2590HS29 Wild World: When your anxious world feels wildly out of controlAnxiety is a natural human response when we feel that we are under threat. It can be experienced through our thoughts, feelings and physical sensations. Learn how to recognize and manage anxiety and worry during den/pack meetings as well as the entire scouting journey.1:30-2:25 PMRoom: Classroom 103 Instructor: Carolyn Janis Maximum number of participants: 30
US2591HS30 BSA's Approach to SafetyAn overview of BSA's philosophy towards safety. Walkthrough of online resources. Highlight important topics such as Youth Protection within the unit, overview of the Guide to Safe Scouting and The Sweet 16, the Annual Health and Medical Records, the SAFE Checklists. This discussion will include an overview of the Annual Health and Medical Record, what it includes and allows you as a leader to do in case of an emergency, including FAQs on AHMRs. Who knows? Your Summer Camp Check-in may improve! 9-9:55 AM9-9:55 AMRoom: Classroom 107Instructor: Todd Gianetti Maximum number of participants: 25
US2592HS31 Frequently Asked Questions related to Youth ProtectionSo, you took the training, now what? What happens if A review of the basic elements of the BSA Youth ProtectionProgram, what you need to do within your unit, and the frequently asked questions captured by BSA.10-10:55 AMRoom: Classroom 107Instructor: R David LeeMaximum number of participants: 30
US2593 HS32 Whew! That was close! - Incident Reporting What is it, why is it important for a unit leader to know about it, how does it get done and who does it? On the proactive side the discussion will also include how do you determine if it is "BSA Safe." An evaluation process used to systematically identify, assess, and resolve hazards associated with program activities that support the vision, mission, and goals of the Boy Scouts of America. 11-11:55 AM Room: Classroom 107 Instructor: R David Lee Maximum number of participants: 30
US2594HS33 Scouting Safely or Safely Scouting, The Ins and Outs of the Guide to Safe ScoutingAn in-depth review of the Guide to Safe Scouting, the Sweet 16, age-appropriate activities and tool usage, and FAQs related to the GSS. Includes a walkthrough of the SAFE Checklists and Safety Moments and how units can use them as part of their annual planning and unit related activities. 1:30-2:25 PMRoom: Classroom 107Instructor: R David Lee Maximum number of participants: 30
US2595       HS43 Troop Leaders and Scouts with Learning Challenges         Troop Leaders and Scouts with Learning Challenges         9-9:55 AM       Room: Classroom 111 Instructor: Sabina Harris Maximum number of participants: 30
US2596       HS54 Introduction to First Aid for Leaders (Two Period)         Introduction to First Aid for Leaders (Two Period)       9-10:55 AM         Room: Classroom 204       Instructor: Dani Simson         Maximum number of participants: 30
US2587 SNS20 DISABILITY AWARENESS This course is a must for leaders of all levels of Scouting. Leaders will be provided with an overview of different disabilities from the visible to the invisible ones. The goal of the Scouting Program is to allow every Scout to participate to the best of their ability and this course will give you insight to assist in this. Strengths based approach will allow your Scouts to engage in outdoor activities and skill development while developing a sense of belonging in an organization that cares about them and wants them to succeed. 11-11:55 AM Room: Classroom 111 Instructor: Sandy Payne Maximum number of participants: 30

